#### **CTLDM7590**

#### SURFACE MOUNT **P-CHANNEL ENHANCEMENT-MODE SILICON MOSFET**



#### **APPLICATIONS:**

- Load/Power Switches
- Boost/Buck Converters
- · Battery Charging/Power Management

MAXIMUM RATINGS: (T <sub>A</sub> =25°C)
Drain-Source Voltage
Gate-Source Voltage
Continuous Drain Current (Steady State)
Pulsed Drain Current, tp=10µs
Power Dissipation
Operating and Storage Junction Temperature
Thermal Resistance



www.centralsemi.com

#### **DESCRIPTION:**

The CENTRAL SEMICONDUCTOR CTLDM7590 is an enhancement-mode P-channel MOSFET designed for applications including high speed pulsed amplifiers and drivers. This MOSFET has beneficially low rDS(ON), low threshold voltage, and very low gate charge characteristics.

**MARKING CODE: 2** 

#### **FEATURES:**

- ESD protection up to 2kV • Power dissipation: 125mW
- Low rDS(ON)
- Low threshold voltage
- Ultra small, ultra low profile 0.6mm x 0.8mm x 0.4mm TLM™ leadless surface mount package

SYMBOL		UNITS
$V_{DS}$	20	V
$V_{GS}$	8.0	V
ID	140	mA
$I_{D}$	600	mA
$P_{D}$	125	mW
T <sub>J</sub> , T <sub>stg</sub>	-65 to +150	°C
$\Theta_{JA}$	1000	°C/W

ELECTRICAL C	HARACTERISTICS: (T	A=25°C unless otherwise not	ed)	
SYMBOL	TEST CONDITIONS	MIN	TYP	MAX
IGSSF, IGSSR	$V_{GS}$ =5.0V, $V_{DS}$ =0			100
IDSS	$V_{DS}$ =5.0V, $V_{GS}$ =0			50
I <sub>DSS</sub>	$V_{DS}$ =16V, $V_{GS}$ =0			100
BV <sub>DSS</sub>	$V_{GS}=0$ , $I_{D}=250\mu A$	20		

GOOF, GOOK	163 0.01, 103 0				
I <sub>DSS</sub>	$V_{DS}$ =5.0V, $V_{GS}$ =0			50	nA
I <sub>DSS</sub>	$V_{DS}$ =16V, $V_{GS}$ =0			100	nA
BV <sub>DSS</sub>	V <sub>GS</sub> =0, I <sub>D</sub> =250μA	20			V
V <sub>GS(th)</sub>	$V_{DS}=V_{GS}$ , $I_{D}=250\mu A$	0.4		1.0	V
rDS(ON)	V <sub>GS</sub> =4.5V, I <sub>D</sub> =100mA		4.0	5.0	Ω
rDS(ON)	V <sub>GS</sub> =2.5V, I <sub>D</sub> =50mA		5.5	7.0	Ω
rDS(ON)	V <sub>GS</sub> =1.8V, I <sub>D</sub> =20mA		8.0	10	Ω
rDS(ON)	$V_{GS}$ =1.5V, $I_D$ =10mA		11	17	Ω
rDS(ON)	V <sub>GS</sub> =1.2V, I <sub>D</sub> =1.0mA		20		Ω
Q <sub>g(tot)</sub>	$V_{DS}$ =10V, $V_{GS}$ =4.5V, $I_{D}$ =100mA		0.50		nC
Qgs	$V_{DS}$ =10V, $V_{GS}$ =4.5V, $I_{D}$ =100mA		0.17		nC
$Q_{gd}$	$V_{DS}$ =10V, $V_{GS}$ =4.5V, $I_{D}$ =100mA		0.11		nC
9FS	V <sub>DS</sub> =5.0V, I <sub>D</sub> =125mA		140		mS
C <sub>rss</sub>	$V_{DS}$ =15V, $V_{GS}$ =0, f=1.0MHz		4.0		pF
C <sub>iss</sub>	V <sub>DS</sub> =15V, V <sub>GS</sub> =0, f=1.0MHz		10		pF
Coss	$V_{DS}$ =15V, $V_{GS}$ =0, f=1.0MHz		3.7		pF
ton	$V_{DD}$ =10V, $V_{GS}$ =4.5V, $I_{D}$ =200mA		35		ns
toff	$V_{DD}$ =10V, $V_{GS}$ =4.5V, $I_{D}$ =200mA		100		ns

R3 (21-September 2012)

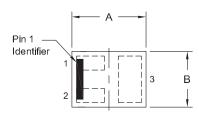
**UNITS** nΑ

#### CTLDM7590

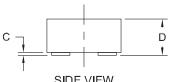
# SURFACE MOUNT P-CHANNEL ENHANCEMENT-MODE SILICON MOSFET

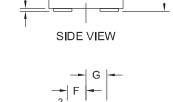


#### TLM3D6D8 CASE - MECHANICAL OUTLINE



TOP VIEW





Н

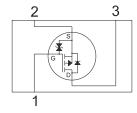
R2

**BOTTOM VIEW** 

DIMENSIONS				
	INCHES		MILLIM	ETERS
SYMBOL	MIN	MAX	MIN	MAX
Α	0.029	0.034	0.75	0.85
В	0.021	0.026	0.55	0.65
С	0.000	0.002	0.00	0.05
D	0.012	0.016	0.31	0.40
E	0.014		0.	35
F	0.008		0.:	20
G	0.009		0.2	25
Н	0.017	0.022	0.45	0.55
J	0.008	0.012	0.20	0.30
K	0.010	0.014	0.25	0.35
Ĺ	0.004	0.008	0.10	0.20
L	0.004		0.10	

TLM3D6D8 (REV: R2)

### PIN CONFIGURATION (Bottom View)



#### LEAD CODE:

- 1) Gate
- 2) Source
- 3) Drain

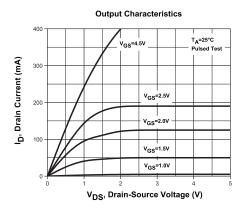
MARKING CODE: 2

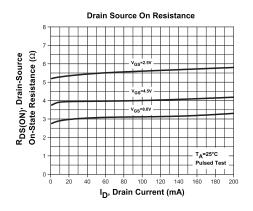
#### CTLDM7590

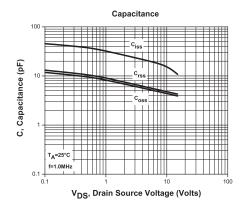


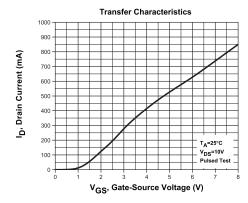
## SURFACE MOUNT P-CHANNEL ENHANCEMENT-MODE SILICON MOSFET

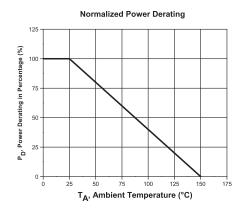
#### TYPICAL ELECTRICAL CHARACTERISTICS











R3 (21-September 2012)

#### **OUTSTANDING SUPPORT AND SUPERIOR SERVICES**



#### PRODUCT SUPPORT

Central's operations team provides the highest level of support to insure product is delivered on-time.

- Supply management (Customer portals)
- · Inventory bonding
- · Consolidated shipping options

- · Custom bar coding for shipments
- · Custom product packing

#### **DESIGNER SUPPORT/SERVICES**

Central's applications engineering team is ready to discuss your design challenges. Just ask.

- Free guick ship samples (2<sup>nd</sup> day air)
- Online technical data and parametric search
- SPICE models
- · Custom electrical curves
- · Environmental regulation compliance
- · Customer specific screening
- · Up-screening capabilities

- Special wafer diffusions
- PbSn plating options
- Package details
- Application notes
- · Application and design sample kits
- Custom product and package development

#### REQUESTING PRODUCT PLATING

- 1. If requesting Tin/Lead plated devices, add the suffix "TIN/LEAD" to the part number when ordering (example: 2N2222A TIN/LEAD).
- 2. If requesting Lead (Pb) Free plated devices, add the suffix "PBFREE" to the part number when ordering (example: 2N2222A PBFREE).

#### **CONTACT US**

#### Corporate Headquarters & Customer Support Team

Central Semiconductor Corp. 145 Adams Avenue Hauppauge, NY 11788 USA

Main Tel: (631) 435-1110 Main Fax: (631) 435-1824

Support Team Fax: (631) 435-3388

www.centralsemi.com

Worldwide Field Representatives: www.centralsemi.com/wwreps

**Worldwide Distributors:** 

www.centralsemi.com/wwdistributors

For the latest version of Central Semiconductor's **LIMITATIONS AND DAMAGES DISCLAIMER**, which is part of Central's Standard Terms and Conditions of sale, visit: <a href="https://www.centralsemi.com/terms">www.centralsemi.com/terms</a>

www.centralsemi.com (001)



### Product End of Life Notification

PDN ID:	PDN01006
Notification Date:	10/21/15
Last Buy Date:	
Last Shipment Date	10/21/16

Summary: All devices manufactured in the TLM3D6D8 package are discontinued and is now classified as End of Life (EOL).

Although Central Semiconductor Corp. makes every effort to continue to produce devices that have been proclaimed EOL (End of Life) by various manufacturers, it is an accepted industry practice to discontinue certain devices when customer demand falls below a minimum level of sustainability. Accordingly, the following product(s) have been transitioned to End of Life status as part of Central's Product Management Process. Any replacement product will be noted below. The effective date for placing the last purchase order will be six(6) months from the date of this notice and twelve(12) months from the notice date for final shipments; this may be extended if inventory is available.

Central Part Number	Replacement
CTLDM3590 BK	N/A
CTLDM3590 TR	N/A
CTLDM7590 BK	N/A
CTLDM7590 TR	N/A

Central would be happy to assist you by providing additional information or technical data to help locate an alternate source if we have no replacement available. Please email your requests to engineering@centralsemi.com.

DISCLAIMER: This End of Life (EOL) notification is in accordance with JEDEC standard JESD48 - Product Discontinuance. Central Semiconductor Corp. will make every effort to offer life-time buy (LTB) opportunities and/or offer replacement devices to existing customers for discontinued devices, however, one or both may not be possible for all devices. Please contact your local Central Semiconductor sales representative for LTB opportunities/additional information.

CCC785 REV 002