

* Installation Instruction *




Integral assembly drawing


Step1: Plug LVDS cable on the display




Step 2: Plug the LVDS cable on the driver board



Step3: Plug in the power cord and connect the raspberry pie and drive board with HDMI wire



Step4 : Plug in the speaker line



Step5: Insert the button board

