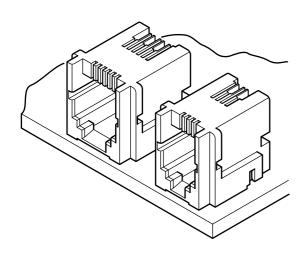


MJ CONNECTOR

Modular jack connectors



- Upper contact point
- Metal hook
- Shieldina effect
- Grounding
- Correspond to high-speed LAN transmission (MJ-88U-SD315K-T)

Specifications -

Current rating: 1.3A AC, DC
Voltage rating: 250V AC, DC
Temperature range: -40°C to +80°C

(including temperature rise in applying

electrical current)

• Contact resistance: Initial value/20m Ω max.

After environmental testing/40m Ω max.

• Insulation resistance: 1,000M Ω min. • Withstanding voltage: 1,000V AC/minute • Applicable PC board thickness: 1.6mm

2.4mm (8 circuits straight type)

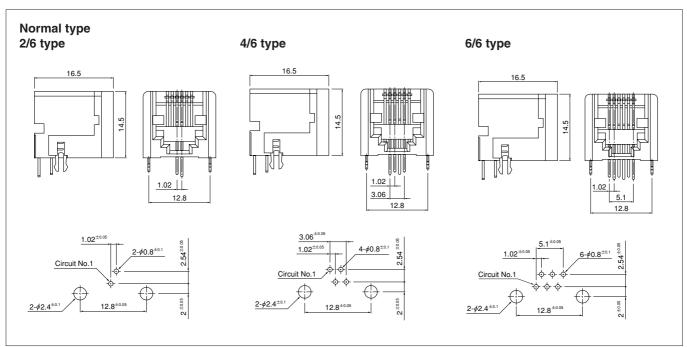
- * Compliant with RoHS.
- * Refer to "General Instruction and Notice when using Terminals and Connectors" at the end of this catalog.
- * Contact JST for details.

Standards -

Recognized E174260

Certified LR20812
 Conforms to FCC Standards
 (6 circuits and 8 circuits MJ connector)

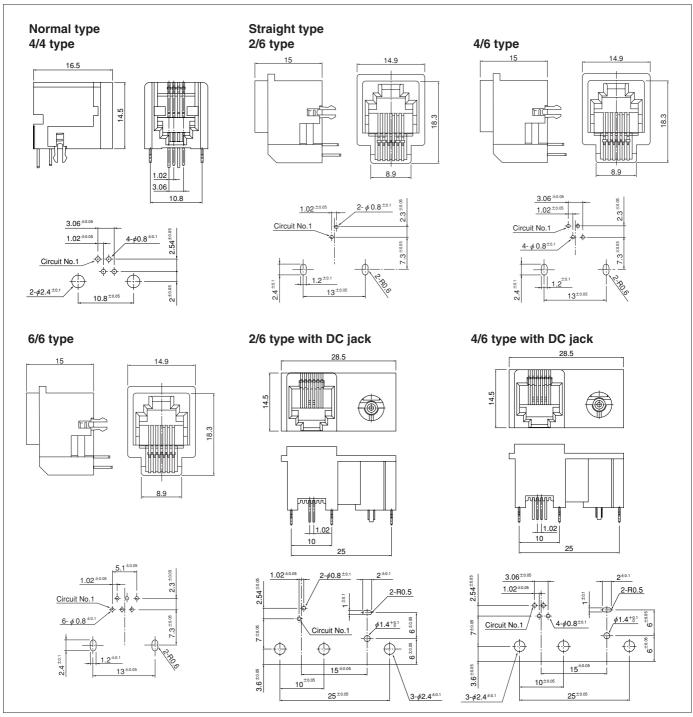
Connector



Note: 1. Tolerances are non-cumulative: ±0.05mm for all centers.

2. Hole dimensions differ according to the kind of PC board and piercing method. The dimensions above should serve as a guideline. Contact JST for details.

Connector and PC board layout (viewed from component side)



Туре		Circuits	Model No.	Q'ty / box
Normal type	2/6	2	MJ-62J-RD315	270
	4/6	4	MJ-64J-RD315	270
	6/6	6	MJ-66J-RD315	270
	4/4	4	MJ-44J-RD315	306
Straight type	2/6	2	MJ-62C-SD335	180
	4/6	4	MJ-64C-SD335	180
	6/6	6	MJ-66C-SD335	180
	2/6 with DC jack	2	MJ-62D-SD335	108
	1/6 with DC iack	1	M I-6/D-SD335	100

RoHS compliance This product displays (LF)(SN) on a label. The product with DC jack displays (LF) on a label.

Material and Finish

Contact: Normal type/ Phosphor bronze, nickel-undercoated,

Mating part; gold-plated 1.27μm min. Solder tail; tin-plated (reflow treatment)

Straight type/ Phosphor bronze, nickel-undercoated, Mating part; gold-plated 1.27µm min.

Overall; gold-plated (flash)

Housing: Glass-filled PBT, UL94V-0

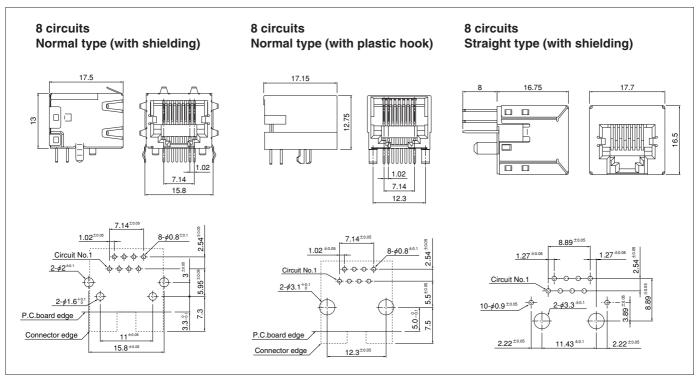
Hook pin: Brass, tin-plated (reflow treatment)
Moving contact (spring): Copper alloy, tin-plated (reflow treatment) [with-DC-jack type only] Stationary contact (pin): Brass, nickel-undercoated, tin/copper alloy-plated [with-DC-jack type only]

Note: 1. Tolerances are non-cumulative: ±0.05mm for all centers.

2. Hole dimensions differ according to the kind of PC board and piercing method. The dimensions above should serve as a guideline. Contact JST for details.

MJ CONNECTOR

Connector and PC board layout (viewed from component side)



Туре	Circuits	Model No.	Q'ty / box
Normal type (with shielding)	8	MJ-88H-RD315K	520
Normal type (with plastic hook)	8	MJ-88R-RD315K	520
Straight type (with shielding)	8	MJ-88U-SD315K-T	144

Material and Finish

Contact: Phosphor bronze, nickel-undercoated,

Mating part; gold-plated 1.27μm min. Solder tail; tin-plated (reflow treatment)

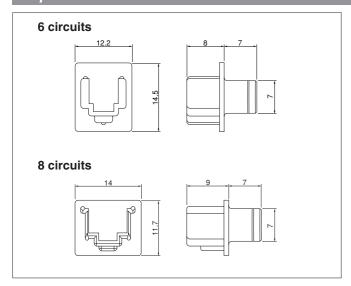
Housing: Glass-filled PBT, UL94V-0(Normal type)
Glass-filled LCP, UL94V-0(Straight type)
Shield cover: Phosphor bronze, tin-plated (reflow treatment) [Normal type,Straight type]
Shield pin: Phosphor bronze, copper-undercoated, tin-plated (reflow treatment) [Straight type]

RoHS compliance This product displays (LF)(SN) on a label.

Note: 1. Tolerances are non-cumulative: ±0.05mm for all centers.

- 2. Hole dimensions differ according to the kind of PC board and piercing method. The dimensions above should serve as a guideline. Contact JST for details.
- 3. Straight type product is designed for pressing the boss of housing into a PC board and mounting it on a PC board.

Cap for dust



Circuits	Model No.	Q'ty / box
6	MJ-JP56K	500
8	MJ-JP68K	1,000

Material

MJ-JP56K: PA 66, UL94V-0 MJ-JP68K: PBT, UL94V-0

RoHS compliance

Note: Not UL/CSA approved.